

A generic XML language for characterising objects to support digital preservation

 Christoph Becker, Andreas Rauber, Volker Heydegger, Jan Schnasse, Manfred Thaller
 23rd ACM Symposium on Applied Computing (SAC2008)
 Fortaleza, Brasil, March 16-20 2008

Outline

- Digital Preservation
- Preservation Planning
 - Evaluation of potential actions
 - Essential characteristics of digital objects
- □ The eXtensible Characterisation Languages (XCL)
 - The description language XCDL
 - The extraction language XCEL
 - Comparator
- Current and future work





The Longevity of Digital Objects

- Digital objects are the dominant way we exchange information
- Heterogeneity and complexity of file formats and speed of technological change make long-term access a challenge
- Digital preservation: Long-term storage and access to digital objects
- Digital objects need technical environment to "function"
- Dominant types of preservation actions:
 - Migration
 - Emulation





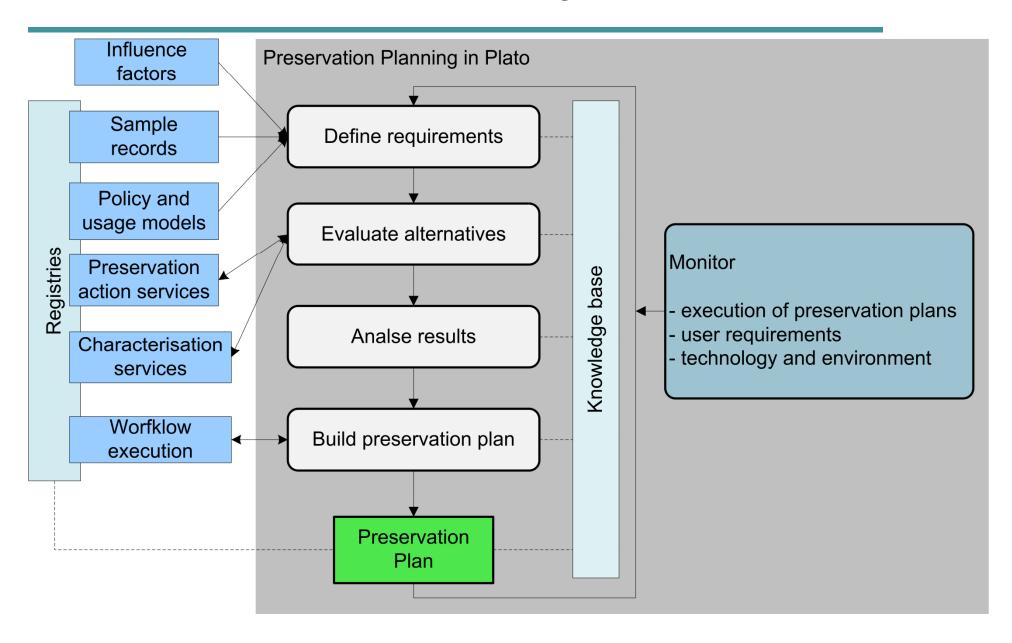
Evaluating preservation strategies

- Variety of solutions and tools exist
- □ Each strategy has unique strengths and weaknesses
- □ Requirements vary across settings
- Decision on which solution to adopt is complex
- Documentation and accountability is essential
- □ Preservation planning assists in decision making
- Evaluating preservation strategies on representative samples according to specific requirements and criteria

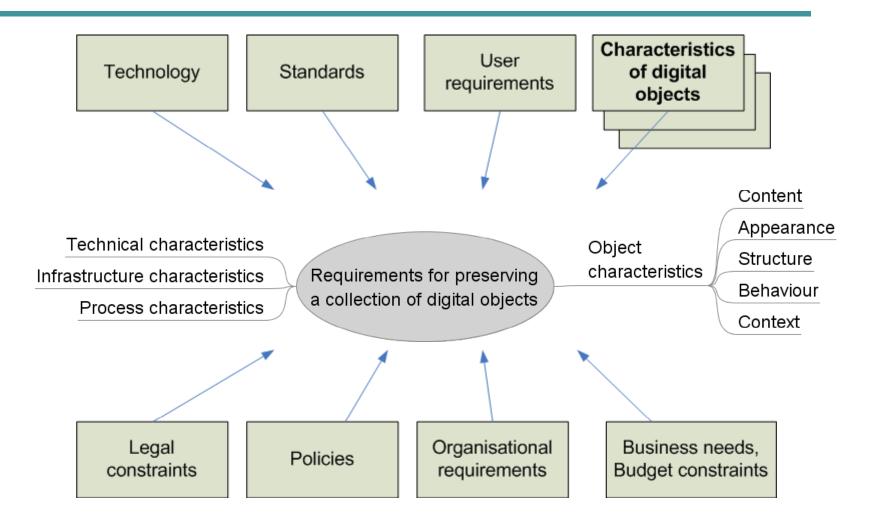




Planets Preservation Planning Workflow



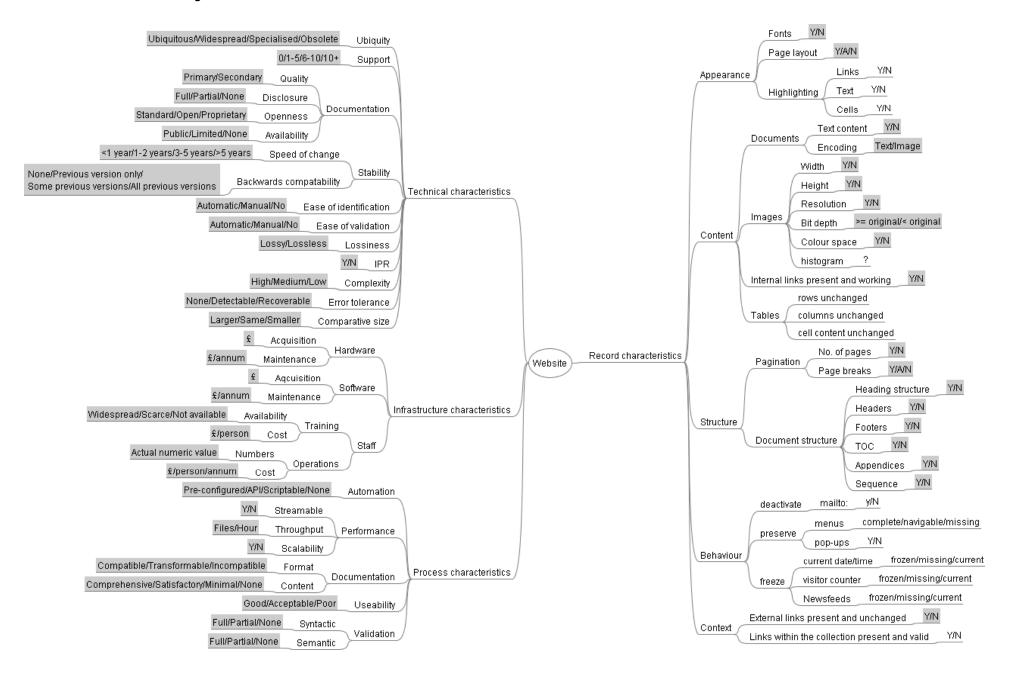
Influence Factors







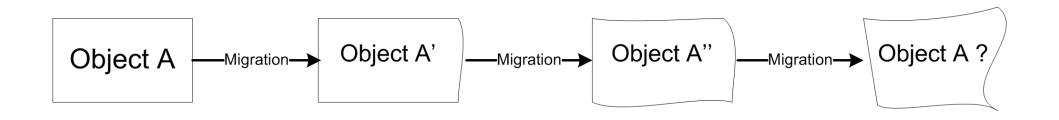
An Objective Tree



Core requirement: Keep object intact

- Essential object characteristics
 - Content
 - □ Appearance
 - □ Structure
 - Behaviour
 - Context

Image width in PixelColor depth in bit



- The eXtensible characterisation description language XCDL
 - □ describes properties of digital objects
- The eXtensible characterisation extraction language XCEL
 - □ extracts properties from files
 - □ Creates a mapping from a file format to XCDL



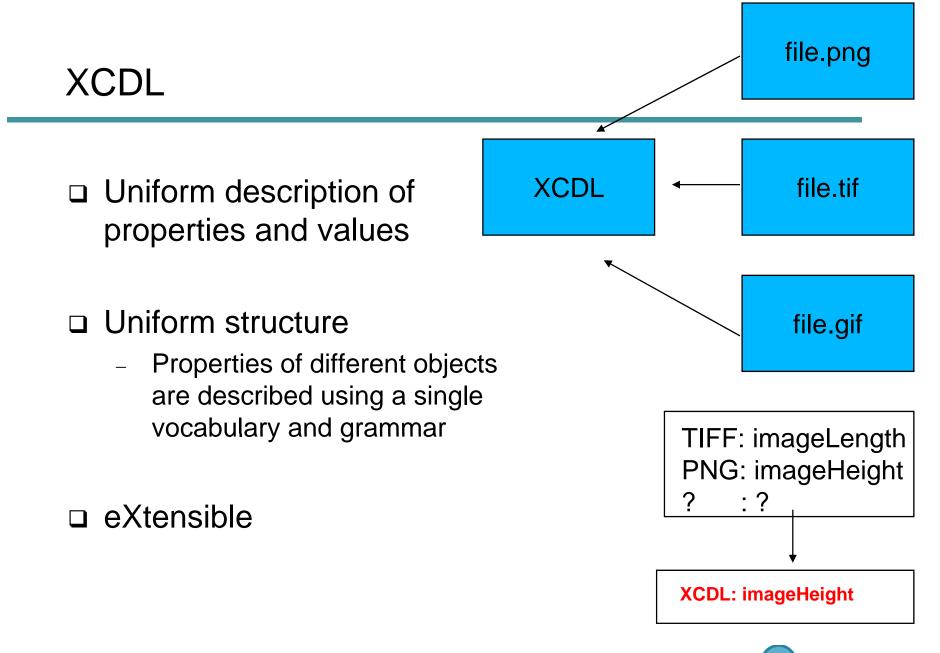


Essential properties as described by file formats

(2) (3) (5) (5) (5) (5) (5) (5) (5) (5) (5) (5	
Datei Bearbeiten Optionen Suchen Hilfe	
DSHOUNDEX HIM & O	
D: 49 49 2A 00 18 00 40 00 7D 00 00 00 01 00 00 00 II	here are width 077
15: 7D 00 00 00 01 00 00 00 0E 00 FE 00 04 00 01 00 }	Image width: 277
32: 00 00 00 00 00 00 00 01 03 00 01 00 00 00 15 01	
48: 00 00 01 01 03 00 01 00 00 00 53 01 00 00 02 01S	
64: 03 00 01 00 00 00 08 00 00 03 01 03 00 01 00	Imaga longth: 220
80: 00 00 01 00 00 00 06 01 03 00 01 00 00 00 01 00	Image length: 339
95: 00 00 11 01 04 00 01 00 00 00 C6 00 00 15 01	
112: 03 00 01 00 00 00 01 00 00 01 6 01 04 00 01 00	
144: 01 00 1A 01 05 00 01 00 00 00 08 00 00 01 B 01	Compression: uncompressed
160: 05 00 01 00 00 00 10 00 00 00 28 01 03 00 01 00	Compression. uncompressed
175: 00 00 02 00 00 00 41 01 03 00 02 00 00 00 CB 00AĒ.	
192: 08 00 00 00 00 00 1A 19 25 19 17 16 17 18 18 15	
208: 17 15 17 17 18 19 17 18 19 1C 19 15 17 15 15 17	ImageLength
224: 15 15 16 15 19 17 17 18 18 16 19 18 18 19 19 19	inageLengui
240: 26 19 19 19 1A 1A 18 16 15 16 15 13 13 13 15 16 &	The number of rows of pixels in the image.
256: 18 1A 1A 19 18 17 17 18 19 18 17 18 15 18 17 1A	
272: 1A	Tag = 257 (101.H)
304: 1C 1C 1C 1D 1F 18 1A 1C 19 18 1A 1D 1E 18 19 1A	Type = SHORT or LONG
320: 18 1C 1F 1E 18 1B 1C 1A 18 18 16 18 17 17 18 18	Type Short of Borro
335: 19 19 18 17 18 1C 1F 24 1F 1C 1C 1B 1A 17 18 1A\$	N = 1
352: 1D 1A 18 18 16 18 17 19 18 18 17 18 18 1C 18 18	No default Cas also ImageWidth
368: 17 19 18 18 17 18 15 16 16 18 19 1B 1B 1C 18 19	No default. See also ImageWidth.
384: 1D 1B 18 17 18 17 17 18 16 19 17 16 17 16 16 18	
400: 17 17 18 18 19 17 16 17 18 17 17 18 17 17 16 15	1
416: 13 13 14 15 16 16 18 10 18 18 15 15 14 17 18 17	lmageWidth
432: 17 17 16 16 17 17 15 16 16 14 13 15 15 15 15 16 448: 17 16 16 15 15 15 16 15 15 15 15 17 16 16 18 10	The number of columns in the image, i.e., the number of pixels p
464: 19 1C 19 15 14 14 15 15 15 19 15 1A 1A 1C 1A 1A	The number of columns in the image, i.e., the number of pixels p
480: 1A 1B 1C 1B 1A 1A 19 1A 1C 1D 1C 1C 1C 1C 1E 1B	Tag = 256 (100.H)
495: 1A 19 19 19 19 19 19 19 19 1A 1A 1A 1A 1A 1A 1A 1A	
512: 1A 1A 1A 1A 1B 1E 1A 19 1A 1A 1A 1B 1A 19 18 18	Type = SHORT or LONG
528: 18 18 18 18 19 1B 1C 1C 1C 1B 1A 1A 1B 1C 1C 1B	N = 1
544: 1B 1A 1B 1D 1E 1B 1A	
56D: 1A 1A 1A 1A 1A 19 19 19 19 18 19 19 1A 1A 1A 1B	No default. See also ImageLength.
575: 1A 19 1B 1E 1D 1D 1F 20 22 22 1D 1C 1D 1D 1D 1E ""	
592: 20 1E 1C 1C 1F 1F 1F 1E 1D 1A 1B 1C 1C 1C 1B	

Properties described by the format

🖓 (1) 1529 (Self: Hex5 shar 2000 - (CAD okumente und Einstellungen Vheydegger/Eigene Dateien/promotion/Nittes/Vib/It/bic/yimog.W)	
atei Bearbeiten Optionen Suchen Hilfe	
) 🖆 🔜 😏 X № 🙉 X 🕫 🚜 🗛 🤣	
D: 49 49 2A 00 18 00 00 00 7D 00 00 00 01 00 00 00 II*}.	
15: 7D 00 00 00 01 00 00 00 0E 00 FE 00 04 00 01 00 }	ImageLength
32: 00 00 00 00 00 00 00 01 03 00 01 00 00 00 15 01	
4B: 00 00 01 01 03 00 01 00 00 00 53 01 00 00 02 01S 64: 03 00 01 00 00 00 08 00 00 03 01 03 00 01 00	The number of rows of pixels in the image.
80: 00 00 01 00 00 00 06 01 03 00 01 00 00 00 01 00	
96: 00 00 11 01 04 00 01 00 00 00 C6 00 00 C0 15 01	Tag = 257 (101.H)
112: 03 00 01 00 00 00 01 00 00 00 16 01 04 00 01 00	Tume = SHOPT or LONG
128: 00 00 53 01 00 00 17 01 04 00 01 00 00 00 CF 6ESIn	Type = SHORT or LONG
144: 01 00 1A 01 05 00 01 00 00 00 08 00 00 1B 01	N = 1
175: 00 00 02 00 00 00 41 01 03 00 02 00 00 00 CB 00	- 8
192: 08 00 00 00 00 00 1A 19 25 19 17 16 17 18 18 15	No default. See also ImageWidth.
208: 17 15 17 17 18 19 17 18 19 10 19 15 17 15 15 17	
224: 15 15 16 15 19 17 17 18 18 16 19 18 18 19 19 19	/
24D: 26 19 19 19 1A 1A 18 16 15 16 15 13 13 13 15 16 &	
255: 18 1A 1A 19 18 17 17 18 19 10 17 17 17 17 17 17 18	
272: 1A	ource="raw" cat="de:
32D: 18 10 1F 1E 18 18 10 1A 18 1 <a>name>imageHeig	ntd/name>
396 19 19 18 17 18 10 F 24 15 1	
352: 1D 1A 18 18 16 18 17 19 18 1 <pre><pre><pre>State</pre><pre><pre><pre>State</pre><pre><pre>State</pre><pre><pre><pre>State</pre><pre><pre><pre>State</pre><pre><pre><pre>State</pre><pre><pre>State</pre><pre><pre>State</pre><pre><pre><pre>State</pre><pre><pre><pre>State</pre><pre><pre><pre>State</pre><pre><pre><pre>State</pre><pre><pre><pre>State</pre><pre><pre><pre><pre><pre><pre><pre>State</pre><pre><pre><pre><pre><pre><pre><pre><</pre></pre></pre></pre></pre></pre></pre></pre></pre></pre></pre></pre></pre></pre></pre></pre></pre></pre></pre></pre></pre></pre></pre></pre></pre></pre></pre></pre></pre></pre></pre></pre></pre></pre></pre></pre>	i1 s10" >
303: 1/ 13 10 10 1/ 10 13 10 10 1	
384: 1D 18 18 17 18 17 17 18 16 1 403: 17 17 18 18 19 17 16 17 18 16 1	1
405. 17 17 10 10 15 17 10 17 10 1	
432: 17 17 16 16 17 17 15 16 16 1 <val>33</val>	9
	1 - + 1 C - 1 +
464: 19 10 19 15 14 14 15 15 15 1 <type>u</type>	int16
480: 1A 1B 1C 1B 1A 1A 19 1A 1C 1	
495: 1A 19 19 19 19 19 19 19 19 19 19 19 19 19	>
512: 1A 1A 1A 1A 1B 1E 1A 19 1A 1 528: 18 18 18 18 19 1B :C 1C 1C 1	d-linonmall !! />
544: 18 1A 1B 1D 1E 18 A 1A 1A 1	d="normAll" />
56D: 1A 1A 1A 1A 1A 19 19 19 19 1 valueSet	
575: 1A 19 1B 1E 1D 1D .F 20 22 2 / / Valuebec/	
592: 20 1E 1C 1C 1F 1F 1F 1E 1D 1	
unent nicht geändet Postion 0 Dateigröße \/PLOPELCY/	





Extracting properties: XCEL

One generic XCEL processor instead of specific extractor for every file format

Preprocessing instructions

- Configuration tasks
- □ Format description
 - Defines the structure of an object
- □ Templates
 - Describe recurring structures
- Postprocessing instructions
 - On the results of processing





XCDL example: 'An important word'

```
<normData id="n6">An important word</normData>
```

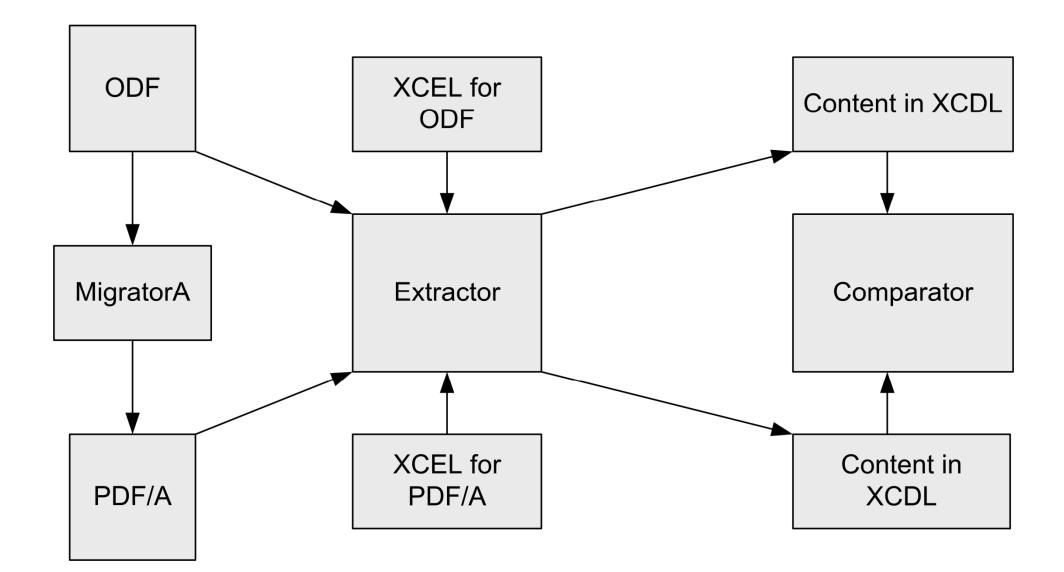
```
<property id="p8" source="raw">
<name>Fontname</name>
<valueSet id="v2">
  <labVal>
   <val>Times-Bold</val>
   <type>XCLLabel</type>
  </labVal>
  <dataRef ind="normSpecific">
   <ref id="n6" start="3" end="11"/>
  </dataRef>
 </valueSet>
```



.



Comparing migrated documents



	TIFF
	EPS
	JPEG2000
	RTF-acrobat
	RTF-convertdoc
	ТХТ
Show	

Expand All | Collapse All ONB Master thesis > **Object characteristic**

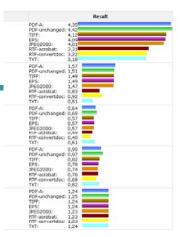
Focus	Name	Result
	▼Object characteristic	PDF-A: 1,66 PDF-unchanged: 0,00 TIFF: 1,62 EPS: 1,62 JPEG2000: 1,60 RTF-acrobat: 0,00 RTF-convertdoc: 1,36 TXT: 0,00
×	▶ Appearance	PDF-A: 1,50 PDF-unchanged: 1,50 TIFF: 1,50 EPS: 1,50 JPEG2000: 1,50 RTF-acrobat: 1,26 RTF-convertdoc: 1,19 TXT: 0,00
×	▶ Structure	PDF-A: 1,27 PDF-unchanged: 1,27 TIFF: 1,27 EPS: 1,26 JPEG2000: 1,26 RTF-acrobat: 0,00 RTF-convertdoc: 1,18 TXT: 0,00
×	▶ Content	PDF-A: 1,84 PDF-unchanged: 1,84 TIFF: 1,84 EPS: 1,84 JPEG2000: 1,84 RTF-acrobat: 0,00 RTF-convertdoc: 1,43 TXT: 0,00
×	▶ Behaviour	PDF-A: 1,21 PDF-unchanged: 0,00 TIFF: 1,13 EPS: 1,14 JPEG2000: 1,09 RTF-acrobat: 1,18 RTF-convertdoc: 1,19 TXT: 1,19

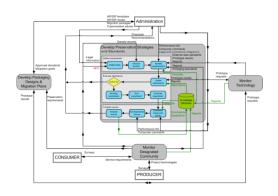
(Version 0.5) Institute of Software Technology and Interactive Systems: «office bears»

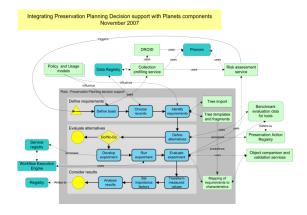
 \mathbf{A}

Current work

- □ Comparator engine
- Pluggable infrastructure for the automated evaluation of preservation actions
- Mapping requirements to characteristics
- □ Recommender systems
- Additional XCL definitions
- Case studies evaluating strategies
- Audit and Certification
 of Preservation planning activities
- □ Tool support: Service integration









Thank you very much for your attention.

becker@ifs.tuwien.ac.at www.ifs.tuwien.ac.at/dp www.planets-project.eu



